

QUICK REFERENCE GUIDE

Switchboard and Enclosure Manufacturers

QLD | NT Laurel Nilsen 0401 989 235 Inilsen@selectlok.com.au

NSW | ACT Daniel Korman 0401 989 000 dkorman@selectlok.com.au

VIC | TAS **Justin Newitt** 0416 656 695

WA | SA Andrena Winning 0423 569 543 jnewitt@selectlok.com.au awinning@selectlok.com.au



PINTLE HINGE

PART NO. (Refer to table)

- 16mm (H) x 6mm (pin diameter) x varying lengths
- Interchangeable male & female components
- Stainless steel pin

MATERIAL	LENGTH (mm)	FINISH	PART NO.	BOX QTY
Brass	50mm	Chrome plated	HIB500-1	200
Stainless steel 316	50mm	Polished	HIB500-1-SS	200
Brass	82mm	Chrome plated	HIB650-1	200
Brass	82mm	Black EDP coated	HIB650-1-BLK	200
Stainless steel 316	82mm	Polished	HIB650-1-SS	200



STEPPED PINTLE HINGE

PART NO. (Refer to table)

- 6mm (pin diameter)
- Interchangeable male & female components
- Stainless steel pin

HEIGHT (FEMALE)	HEIGHT (MALE)	LENGTH	MATERIAL	FINISH	PART NO.	BOX QTY
16mm	19mm	82mm	Brass	Chrome plated	HIB820-1	200
16mm	19mm	82mm	Stainless steel 316	Polished	HIB820-1SS	200
16mm	24mm	82mm	Brass	Chrome plated	HIB880-1	200
16mm	24mm	44mm	Brass	Chrome plated	HIB520-1	200





PINTLE HINGE MOUNTING SCREWS

PART NO. (Refer to table)

- M6 x 8mm
- Serrations under head for earthing purposes (hex head)
- Suits pintle hinges

MATERIAL	HEAD TYPE	FINISH	PART NO.	BOX QTY
Mild steel	Hex multi-head serrated (7mm)	Zinc plated	F-HMHSS-M6X8	100
Stainless steel 304	Hex multi-head serrated (7mm)	-	F-HMHSS-M6X8-SS	100
Mild steel	Large hex multi-head serrated (10mm)	Zinc plated	HIB650-SCREW	100
Stainless steel 316	Large hex multi-head serrated (10mm)	-	HIB650-SCREW-SS	100
Mild steel	Socket head cap (5mm)	Zinc plated	F-SCS-M6X8-ZP	100
Stainless steel 304	Socket head cap (5mm)	-	F-SCS-M6X8-SS	100



60MM SPRING LOADED BUTT HINGE

PART NO. CL253-6

BOX QTY: Sold individually

- Stainless steel 304
- For self-closing applications
- Suitable for LH or RH doors
- 60mm (L) x 40mm (W) x 1.5mm (T)
- 5mm (Dia) knuckle



CONCEALED CORNER HINGE

PART NO. CL104

BOX QTY: Sold individually

- Hole through
- Suits door thickness: 1.5~2.3mm
- Zinc die-cast, black with stainless steel 304 pin
- 70mm (L) x 21mm (W) x 17mm (D)



MILLENNIUM SWING HANDLE, PADLOCKABLE

PART NO. (Refer to table)

BOX QTY: 40

Shaft: Mild steel, zinc plated

- Hasp: Stainless steel 304
- IP65 rated
- ▶ 90° left & right stopper
- Suits padlock up to 13mm



BASE	HANDLE	PART NUMBER	
Black EDP coated	Black EDP coated	1107SBB04	
Black EDP coated	Chrome plated	1107SBC04	
Chrome plated	Chrome plated	1107SCC04	

MILLENNIUM SWING HANDLE, PADLOCKABLE (SS)

PART NO. (Refer to table)

BOX QTY: 50

Shaft & hasp: Stainless steel 316

- IP65 rated
- 90° left & right stopper
- Suits padlock up to 13mm



BASE	HANDLE	PART NUMBER	
Mirror-like finish	Mirror-like finish	1107-SS02-316	
Brushed	Brushed	1107-SS02-316-B	

MILLENNIUM SWING HANDLE, ECONOMY BARREL

PART NO. (Refer to table)

BOX QTY: 40

	Shaft: Mild steel, zinc plated	
	IP65 rated, 90° left & right stopper	
	Other keys available: 604, 320	

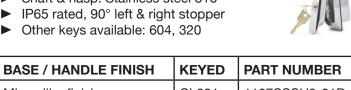
BASE / HANDLE FINISH	KEYED	PART NUMBER
Chrome plated	CL001	1107SCCU3-01
Chrome plated	92268	1107SCCU3-02
Chrome plated	CL003	1107SCCU3-07

MILLENNIUM SWING HANDLE, ECONOMY BARREL (SS)

PART NO. (Refer to table)

BOX QTY: 40

Shaft & hasp: Stainless steel 316 IP65 rated, 90° left & right stopper



BASE / HANDLE FINISH	KEYED	PART NUMBER
Mirror-like finish	CL001	1107SSSU3-01D
Mirror-like finish	92268	1107SSSU3-02D
Mirror-like finish	CL003	1107SSSU3-07D

ESELON SWING HANDLE, PADLOCKABLE (ALT)

PART NO. 1107SCCU3N-PAD

BOX QTY: 40

► Zinc: Shaft - Mild steel, zinc plated, Hasp -Stainless steel 316

- IP65 rated
- 90° left & right stopper
- Suits padlock up to 10mm

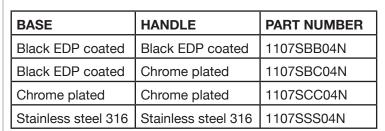
ESELON SWING HANDLE, PADLOCKABLE (ALT)

PART NO. (Refer to table)

BOX QTY: 40

Zinc: Shaft - Mild steel, zinc plated, Hasp -Stainless steel 316

- Stainless: Shaft & hasp Stainless steel 316
- ► IP65 rated
- ▶ 90° left & right stopper
- Suits padlock up to 13mm



ESELON SWING HANDLE, ECONOMY BARREL

PART NO. (Refer to table) BOX QTY: 40

Shaft: Mild steel, zinc plated

- IP65 rated
- 90° left & right stopper

BASE / HANDLE FINISH	KEYED	PART NUMBER
Black EDP	CL001	1107SBBU3N-01
coated	92268	1107SBBU3N-02
	CL003	1107SBBU3N-03
Black EDP coated (B) /	CL001	1107SBCU3N-01
Chrome plated (H)	92268	1107SBCU3N-02
	CL003	1107SBCU3N-03
Chrome plated	CL001	1107SCCU3N-01
	92268	1107SCCU3N-02
	CL003	1107SCCU3N-03

HALF EURO PROFILE CYLINDER

PART NO. 1109-SK#

BOX QTY: Sold individually

- 40mm cylinder suits most handles
- Available in a range of key codes



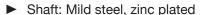




MILLENNIUM SWING HANDLE, EURO PROFILE

PART NO. (Refer to table)

BOX QTY: 40



- IP65 rated
- 90° left & right stopper
- Suits 40mm profile cylinders



BASE / HANDLE FINISH	PART NUMBER	
Black EDP coated	1107SBBU3	
Black EDP coated / Chrome plated	1107SBCU3	
Chrome plated	1107SCCU3	

MILLENNIUM SWING HANDLE, EURO PROFILE -**HIGH SECURITY / SUITS 45MM CYLINDER**

PART NO. 1107SCCU3-45 BOX QTY: 40

Shaft: Mild steel, zinc plated

Base & handle: Chrome plated

- IP65 rated
- 90° left & right stopper
- Suits 45mm profile cylinders



SWITCH UP IND-C SWING HANDLE, MULTI-INSERT (SS)

HANDLE PART NO. 1107SSSU0-IND-C HANDLE PART NO. 1107SSSIN-###

- Stainless steel 316
- Easily 'SwitchUp' between padlockable, non-locking, keyed, Aussie oval profile or euro profile
- IP65 rated
- Dust cover included
- Suits rod latch



ESELON SWING HANDLE, EURO PROFILE

PART NO. (Refer to table)

BOX QTY: 40

- Shaft: Mild steel, zinc plated
- IP65 rated
- 90° left & right stopper
- Suits 40mm profile cylinders



BASE / HANDLE FINISH	PART NUMBER	
Black EDP coated	1107SBBU3N	
Black EDP coated / Chrome plated	1107SBCU3N	
Chrome plated	1107SCCU3N	

MILLENNIUM SWING HANDLE, EURO PROFILE -HIGH SECURITY / SUITS 45MM CYLINDER (SS)

PART NO. 1107SSSU3-45

BOX QTY: 40

- Shaft: Stainless steel 316
- Base & handle: Stainless steel 316, mirror-like finish
- IP65 rated
- 90° left & right stopper
- Suits 45mm profile cylinders



IND-C SWING HANDLE, AUSTRALIAN OVAL PROFILE

PART NO. 1107SCCA3-IND-C

BOX QTY: 40

- Vandal resistant
- Mild steel, zinc plated
- 90° left & right stopper
- IP65 rated
- Semi flush
- Suits Australian Oval profile cylinders



CAMS AND MULTI-POINT LOCKING



8MM LOCKING RODS

BOX QTY: 50

(Can be purchased individually)

MATERIAL	AVAIL. SIZES	ROLLER	PART NO.
Mild Steel	600mm ~ 1200mm	No	ROD###E
Mild Steel	600mm ~ 1200mm	Yes	ROD###R
SS-304	600mm ~ 1200mm	Yes	ROD###RSS



ROD SLAM CATCH

PART NO. 2-563

- Suits 8mm ~ 10mm round rods
- Zinc die-cast, zinc plated



NYLON CONNECT CLIP (FOR 8MM RODS)

PART NO. RG008



ROD ADAPTER (FOR 8MM RODS)

POLYAMIDE ROD GUIDES (FOR 8MM LOCKING RODS)

PART NO. RODADAPT

Available in mild steel and stainless steel 304



ROLLER ATTACHMENT (FOR 8MM RODS) PART NO. RG007

Zinc die-cast, chrome plated and polyamide



PART NO. (Refer to table)

1	*	4000	
1			
	J		ı
-			
A			ă.
-			В
-			

DOOR RETURN HEIGHT	PART NO.
20mm (A) x 32mm (h)	P3355-02
26mm (A) x 38mm (h)	P3355-01
28mm (A) x 40mm (h)	200-3626.51-00000



ADJUSTABLE CAMS

PART NO. (Refer to table)



Single: 79mm (L), 3-Point: 69mm (L)









TYPE	MATERIAL	PART NUMBER
Single	Zinc Die-Cast, Zinc Plated	1000-1586
3-Point w/o Adapters	Mild Steel, Zinc Plated OR SS-304	1000-1588
3-Point w/ Adapters	Mild Steel, Zinc Plated OR SS-304	1000-1587
3-Point Roller w/ Adapters	Cam: Zinc Die-Cast Adapter: Mild Steel Both: Zinc Plated Roller: Polyamide	1000-1587-RR



FIXED OFFSET (H=) CAMS

PART NO. (Refer to table)

- With or without stopper
- Stainless and 3-point avail. on request
- 45mm (L), other lengths avail. on request

OFFSET (H=) *FLAT = 18mm	STOPPER	PART NO.
2mm ~ 55mm (Contact Us)	Yes	MCAM-##
4mm ~ 40mm (Contact Us)	No	XCAM-##
Single Point	No	100-9755

HEAVY-DUTY GAS STRUTS



GAS STRUTS

BOX QTY: 50 (Can be purchased individually)

Our high-quality gas struts are available in extended lengths from 195mm to 920mm that provide mechanical assistance for lifting and supporting various trailer components.

- Available in different shaft widths, based roughly on extended length
- Various pressures to match the weight requirements of your strut
- Plastic quick-fit ends on 6mm and 8mm shafts (Steel ends available), steel ends on 10mm and 12mm shafts (additional strut ends and brackets available - sold separately)
- QPQ Coating on shaft increases protection from corrosion, chipping or dust

EXT. LENGTH	SHAFT WIDTH	PRESSURE
195mm ~ 900mm	6mm 8mm 10mm 12mm	Up to 1700 newtons (N)

D-PULL HANDLES



D-PULL HANDLE

PART NO. (Refer to table)

- Suitable for outdoor applications
- Shaft diameter: 8mm
- Available in brass or mild steel (chrome plated) or stainless steel 304 (polished finish)

WIDTH	MILD STEEL PART NO.	BRASS PART NO.	STAINLESS STEEL 304 PART NO.
76mm	MT203-3M	MT203-3	MT203-3S
102mm	MT206-4M	MT206-4	MT206-4S
152mm	MT206-6M	MT206-6	MT206-6S

O-RINGS, LOCATING PINS AND THUMBSCREWS



RUBBER O-RING (TO SUIT M6 x 40MM)

RUBBER O-RING (TO SUIT M8 x 40MM) PART NO. O-RING#201 PART NO. O-RING#202



LOCATING PIN (M6 x 50mm) PART NO. LOCATING PIN

► Mild steel, nickel chrome plated







THUMBSCREWS

PART NO. (Refer to table)

- Knurled head
- 2 x 2mm screw driver slot
- Mild steel, nickel chrome plated

QUARTER TURNS, L&T HANDLES



SPRING LOADED QUARTER TURN

PART NO. (Refer to table)

- Housing & insert: Zinc die, chrome plated
- Multiple drive options available
- Cam ordered separately
- IP65 rated
- Matching quarter turn keys available (Zinc die, Zinc plated)





















DRIVE STYLES	PART NO.	QTR. TURN KEYS
7mm square	SQ118-7-32	SQ-7-KEY
8mm square	SQ118-8-32	SQ-8-KEY
8mm square slotted	SQ118-8S-32	N/A
7mm triangle	TL118-7-32	TL-7-KEY
8mm triangle	TL118-8-32	TL-8-KEY
2x4 slotted	SL118-32	N/A
3mm double bit	CL118-3-32	CL-3-KEY
5mm double bit	CL118-5-32	CL-5-KEY



PART NO. (Refer to table)





- Shaft: Mild steel, zinc plated
- 90° or 180° rotation, LH or RH application

KEY	PART NO.
92268	ABTU02B
CL001	ABTU01B
CL003	ABTU07B



LOCKABLE T-HANDLE QUARTER TURN

PART NO. (Refer to table)

- Handle & housing: Zinc die, chrome plated
- 90° rotation, LH or RH application, IP65

KEY	PART NO.
92268	M110-1-1-92268-00
CL001	M110-1-1-CL001-00



KEY LOCKABLE QUARTER TURN (IP65)

PART NO. (Refer to table)

- Housing & insert: Zinc die, chrome plated
- Cam ordered separately
- Other keys available: 604, 114, CL003

DRIVE STYLES	PART NO.	
92268	M0063-1-1-92268-00-1	
1333	M063-1-1-05-00-1	
CL001	M063-1-1-CL001-00-1	



PADLOCKABLE L-HANDLE

HANDLE PART NO. ABLU06B BRACKET PART NO. (Refer to table)



- Handle & housing: Zinc die, chrome plated
- Shaft: Mild steel, zinc plated
- 90° or 180° rotation, LH or RH application
- ► Rear fixing (bracket sold separately)

MATERIAL	LH PART NO.	RH PART NO.
Mild steel	PI5151-03	PI5151-03-1

LOCKABLE L-HANDLE (REAR FIXING)

PART NO. (Refer to table)



- Handle & housing: Zinc die, chrome plated
- Shaft: Mild steel, zinc plated
- 90° or 180° rotation, LH or RH application

KEY	PART NO.
92268	ABLU02B
CL001	ABLU01B
CL003	ABLU07B



LOCKABLE L-HANDLE QUARTER TURN

PART NO. (Refer to table)

- Handle & housing: Zinc die, chrome plated
- 90° rotation, LH or RH application, IP65

KEY	PART NO.
92268	M111-1-1-92268-00
CL001	M111-1-1-CL001-00





HEAVY-DUTY COVER STAY

PART NO. (Refer to table)

- Automatic lock to keep door open
- ► For heavy duty applications
- ► Extra Heavy Duty options also available

MATERIAL	FINISH	PART NUMBER	BOX QTY
Mild steel	Zinc plated	M179-44-002	50
Stainless steel 304	-	M179-44-001	50

OPENING ANGLE	DIMEN	MINIMAL DOOR WIDTH	
	X Y		
90°	140mm	180mm	403mm
105°	120mm	166mm	389mm
120°	110mm	150mm	373mm
145°	100mm	146mm	369mm



EXTRA HEAVY-DUTY COVER STAY

PART NO. Y230-9306

- ► Length: 215mm
- ► For extra heavy duty applications
- ► Automatic lock to keep door open

Suitable for left or right hand applications

Material: Mild steel, zinc plated



MILD-DUTY COVER STAY

PART NO. (Refer to table)

- Length: 292mm
- ► Available to suit left or right-hand applications
- ► For light to medium duty applications
- ► Mild and Extra Heavy Duty options also available

MATERIAL	FINISH	PART NUMBER	HANDEDNESS
Mild steel	Zinc plated	M079-6-3-292-001	Right hand
Mild steel	Zinc plated	M079-6-3-292-002	Left hand
Stainless steel 304	-	M079-4-0-292-002	Left hand

MISCELLANEOUS



BOSS KIT & SHAFT ADAPTER

PART NO. PI5285-KIT-1 (180° rotation) PART NO. PI5285-KIT (360° rotation)

This Boss Kit converts flat rod-capable swing handles into standard flat cam swing handles suitable for round rods.



FLUSH LOCK

PART NO. ALFR02

- ► Flush fitting (easy assembly)
- ► Multiple key combinations available
- ► Economically priced
- ► 105.5mm (H) x 71.5mm (W)



SLAM LATCH

PART NO. SEL-229-9001

- Allows for slam action of doors
- ► Can be used with standard handles
- ► 124mm (L) x 21mm (W) x 19mm (H)

EMERGENCY INTERNAL HANDLE PART NO. P2535



- Fully adjustable
- Push button action
- Suits 8mm square shaft
- Suitable for use with swing handles
- Multi-point locking compatable





IX SERIES EARTH AND NEUTRAL BAR

PART NO. (Refer to table)

BOX QTY: 25



- ► 165 amp current rating
- 2 x domed terminal screws per tunnel
- 2 x main M8 studs
- ► Fixing holes countersunk 4mm clearance
- Tunnels for 16mm²
- ► Numbered to 3mm high
- Tunnel holes and all edges chamfered
- ► RoHS compliant

MOUNTING HOLES:

- ► 50mm centres up to 18 pole
- ► 120mm centres over 18 pole

NO. OF POLES	MOUNTING HOLES	PART NO.	NO. OF POLES	MOUNTING HOLES	PART NO.
6	50mm	B12006IX	48	120mm	B12048IX
12	50mm	B12012IX	54	120mm	B12054IX
18	50mm	B12018IX	60	120mm	B12060IX
24	120mm	B12024IX	72	120mm	B12072IX
30	120mm	B12030IX	84	120mm	B12084IX
36	120mm	B12036IX	96	120mm	B12096IX
42	120mm	B12042IX	108	120mm	B12108IX

QX SERIES EARTH AND NEUTRAL BAR

PART NO. (Refer to table)

BOX QTY: 25



- ▶ 165 amp current rating
- ▶ 2 x domed terminal screws per tunnel
- 2 x main M8 studs
- ► Fixing holes countersunk 4mm clearance
- Tunnels for 16mm²
- Numbered to 3mm high
- Tunnel holes and all edges chamfered
- ► RoHS compliant

MOUNTING HOLES:

- ▶ 50mm centres up to 18 pole
- ▶ 120mm centres over 18 pole

NO. OF POLES	MOUNTING HOLES	PART NO.	NO. OF POLES	MOUNTING HOLES	PART NO.
6	50mm	B12006QX	48	120mm	B12048QX
12	50mm	B12012QX	54	120mm	B12054QX
18	50mm	B12018QX	60	120mm	B12060QX
24	120mm	B12024QX	72	120mm	B12072QX
30	120mm	B12030QX	84	120mm	B12084QX
36	120mm	B12036QX	96	120mm	B12096QX
42	120mm	B12042QX	108	120mm	B12108QX

INSULATORS



INSULATOR (FOR EARTH AND NEUTRAL BARS)

PART NO. BISEL BOX QTY: 100

- Made of plastic
- Compatible with both IX or QX series earth and neutral bars





OCTAGONAL STAND-OFF INSULATORS

PART NO. (Refer to table)

BOX QTY: 50

- Glass reinforced polyester, moulded-in brass insert
- Octagon shape for easy installation
- High dielectric and mechanical strength
- ► Chemical, Oll, Wear and Corrosion resistant

HEIGHT (MM)	WIDTH (MM)	INSERT	TENSILE STRENGTH	TORQUE	PART NO.
25	22	M6	227kg	1.4kg Mtrs	1025EN-E
30	30	M6	272kg	1.4kg Mtrs	1030EN-E
35	32	M8	295kg	3.5kg Mtrs	1035FN-E
40	41	M8	363kg	3.5kg Mtrs	I040FN-E
45	46	M8	454kg	3.5kg Mtrs	I045FN-E
50	36	M8	409kg	3.5kg Mtrs	1050FN-E
50	46	M10	500kg	6.9kg Mtrs	1050GN-E
60	60	M10	907kg	6.9kg Mtrs	1060GN-E
75	50	M10	680kg	6.9kg Mtrs	1075GN-E
50	46	M12	680kg	11.8kg Mtrs	1050HN-E
75	50	M12	680kg	11.8kg Mtrs	1075HN-E

DIRAK GMBH



DIRAK HEAVY DUTY LATCH SYSTEM FOR HVAC PART NO. 232-####

- Multiple handle configurations available
- Please contact us or refer to Dirak's website for more information
- ► IP65 according to DIN EN 60529 by sealing kit (optional)
- ► Handle (outside) availale both with & without key cylinder or insert
- Suitable for different door-thicknesses



DIRAK SNAPLINE PINTLE HINGE (DST) PART NO. 417-9018.00-00019

- Dirak Snapline D-Snap Technology
- ▶ Lift-off
- ► RH and LH application
- ▶ 180° Opening angle



DIRAK LEVELLING FOOT (M6/M8)

PART NO. 580-90##.##-####

- ► Inclination angle of +/- 25°
- ► Anti-slip insert included
- Please contact us or refer to Dirak's website for more information



DIRAK SMALL SQUARE WINDOW

PART NO. 251-9102.00-00000

- ► Clip-in: Suits doors 0.8 to 2.5mm thick
- ▶ IP66 with o-ring
- Polycarbonate PC window, NBR o-ring
- ► 110mm (W) x 110mm (L)



DIRAK FLUSH-MOUNT COMPRESSION LATCH - STAINLESS STEEL 316

PART NO. 148-####.##-####

- ► 6mm compression
- ► Available in 28/37mm housings (IP69K)
- ► Multiple inserts available



DIRAK GROUNDING CAGE NUT

PART NO. 203-19##.##-####

- Tooless intallation from front or rear
- ► Suits high-torque/tensile force 3~8Nm
- Secure joining of metal sheets (with M6 grounding nut)



DIRAK BRIDGE HANDLE

PART NO. 213-###.##-####

- ► Handle with Ø30mm in various lengths
- ► For vertical or horizontal application
- Please contact us or refer to Dirak's website for more information


Selectlok is the exclusive Australian distributor & stockist of Dirak components (Quality Greman Engineering). Please contact us for Part No's, pricing or availability.



CLOSED CELL FOAM TAPES (AVAILABLE IN EITHER EPDM & PVC NITRILE)

PART NO. (Refer to table)

BOX QTY: Varies based on the roll: material, width & thickness



MATERIAL	AVAILABLE WIDTHS	AVAILABLE THICKNESS'	PART NO.
PVC Nitrile	10mm ~ 25mm (A)	3mm ~ 9mm (B)	NITFT A x B
EPDM	9mm ~ 48mm (A)	3mm ~ 12mm (B)	EPDMFT A x B



RUBBER BULL NOSE

PART NO. RSB256 BOX QTY: 50m coil

Profile: 25mm x 6mm

Subject to availability and/or leadtimes



PVC EDGE PROTECTION MEDIUM PROFILE

PART NO. PACK-10802-07 (7m roll) PART NO. 1011-10802 (100m roll) BOX QTY: 7m pack or 1 x 100m roll (box)

Grip range: 1.0 ~ 2.0mm



RUBBER PINCHWELD - SMALL SIDE MOUNT BUBBLE

PART NO. 1011-10212 BOX QTY: 1 x 100m roll

Grip range: 1.0 ~ 2.0mm



RUBBER PINCHWELD - SMALL TOP MOUNT BUBBLE

PART NO. PACK-110-07 (7m roll) PART NO. 1011-110 (50m roll)

BOX QTY: 7m pack or 2 x 50m rolls (box)

Grip range: 1.0 ~ 2.0mm



RUBBER PINCHWELD - MEDIUM TOP MOUNT BUBBLE

PART NO. PACK-105-07 (7m roll) PART NO. 1011-105 (50m roll)

BOX QTY: 7m pack or 2 x 50m rolls (box)

Grip range: 1.0 ~ 3.0mm



RUBBER PINCHWELD - LARGE SIDE MOUNT BUBBLE

PART NO. 1011-A3297 BOX QTY: 2 x 50m rolls

Grip range: 2.0mm



PVC EDGE PROTECTION SMALL PROFILE

PART NO. PACK-10801-07 (7m roll) PART NO. 1011-10801 (100m roll)

BOX QTY: 7m pack or 1 x 100m roll (box)

Grip range: 0.8 ~ 1.5mm



PVC EDGE PROTECTION LARGE PROFILE

PART NO. PACK-10803-07 (7m roll) PART NO. 1011-10803 (100m roll)

BOX QTY: 7m pack or 1 x 100m roll (box)

Grip range: 1.0 ~ 4.0mm



RUBBER PINCHWELD - SMALL SIDE MOUNT BUBBLE

PART NO. PACK-109-07 (7m roll) PART NO. 1011-109 (50m roll)

BOX QTY: 7m pack or 2 x 50m rolls (box)

Grip range: 1.0 ~ 2.0mm



RUBBER PINCHWELD - MEDIUM SIDE MOUNT BUBBLE

PART NO. PACK-106-07 (7m roll) PART NO. 1011-106 (50m roll)

BOX QTY: 7m pack or 2 x 50m rolls (box)

Grip range: 1.0 ~ 2.5mm



RUBBER PINCHWELD - MEDIUM TOP MOUNT BUBBLE (FOR CHECKERPLATE)

PART NO. 1011-105-C BOX QTY: 1 x 100m roll

Grip range: 2.5 ~ 3.5mm



SELF-ADHESIVE EPDM RUBBER TOP MOUNT, 3M ADHESIVE

PART NO. 9187STS BOX QTY: 1 x 50m roll

▶ Profile: 16.7mm x 18mm

For more information on price and availability, drawings or technical data please consult your local Selectlok Account Manager, or visit www.selectlok.com.au



IOT SERIES ELECTRONIC SWING HANDLE (IP65)

PART NO. 1107SBBE01-IND-C-001

- Access method: Mechanical key + remote control (DO)
- Lock status indicator light (blue/green)
- ► IP65 ingress protection rated
- ► Includes 3M loose wiring harness
- ► RC2 pry proof rated
- ► Unlock current ≤350mA
- Standby current ≤50mA
- Mechanical key lockable with cylinder barrel
- Keyed alike 001 (Other codes may be available upon request)
- Cams sold separately

CUTOUT:

► IND-C

MATERIALS & FINISH:

- ► Housing: Zinc-die ► Handle: Zinc alloy
- ► Finish: Textured powder coat, black



REMARKS:

- Note: The DO unlocking time is reccomended to be 20s
- Open with mechanical key: When the machine is opened, first open the dust cover with the dust cover key, then insert the mechanical key, press down and rotate clockwise to open the handle.
- Open the IoT Lock with DO remote unlocking: Issue a remote command to unlock the lock, at this time the lock status indicator flashes from blue to green and accomanied by the buzzer sound, at this time, press the PUSH point at the end of the lock handle and the handle will automatically pop up. Rotate the handle to drive the locking machanism such as a cam or rod control mechanism to complete the opening action.



CENTRAL LOCKING SWING HANDLE

PART NO. 1107-CL-01

- Electrically actuated
- Park position with "click"
- Can be connected to vehicles existing system
- Key override (lock/unlock)
- 2 wire connection 12 volt DC
- 90° left & right stopper

DIMENSIONS:

- ➤ Shaft Length = 68mm
- Shaft Square Size = 8mm

MATERIAL & FINISH:

- ► Handle & base: Zinc die
- ► Finish: Chrome plated
- ▶ Dish: Stainless steel 304
- ► Shaft: Mild steel, zinc plated

ILOQ NFC CAM LOCK

PART NO. G50S.1



- ▶ BATTERY-FREE programmable electromechanical cam lock for iLOQ S50 locking system
- NFC-powered
- Opening with NFC enabled smartphone* or iLOQ K50S key fob
- ► Secured using powerful AES256 encryption and mutual authentication
- ► Access right list for access groups, blocklist for individual lost keys
- ► Internal audit trail record with time stamp (can be configured on/off)
- Supports time restrictions



ILOQ NFC DIN HALF-CYLINDER (HALF-EURO)

PART NO. G50S.1



- BATTERY-FREE programmable electromechanical cam lock for iLOQ S50 locking system.
- NFC-powered
- Opening with NFC enabled smartphone* or iLOQ K50S key fob
- ► Secured using powerful AES256 encryption and mutual authentication
- ► Compatible with DIN 18252 Europrofile cylinder standard
- ► Access right list for access groups, blocklist for individual lost keys
- ► Internal audit trail record with time stamp (can be configured on/off)
- Supports time restrictions

The patented, award winning iLOQ S50 locking system offers advanced security and convenient access sharing capabilities for master-key locking environments.





Selectlok began as a small family business in the suburbs of Preston, Victoria in 1978. We now call Tullamarine, Victoria our home, with sales representatives across all of Australia servicing our clients needs.

We work directly with manufacturers to create innovative industrial hardware solutions, and are a driving force for creating ingenious solutions specifically for the Australian market.

Our in-house products and distributed ranges use only the highest quality manufacturing processes and materials. That's why we are trusted by the biggest manufacturers in Australia.



HEAD OFFICE | CUSTOMER SERVICE 13 TREVI CRESCENT, TULLAMARINE, VIC 3043 TEL (03) 8318 4900 EMAIL SALES@SELECTLOK.COM.AU

